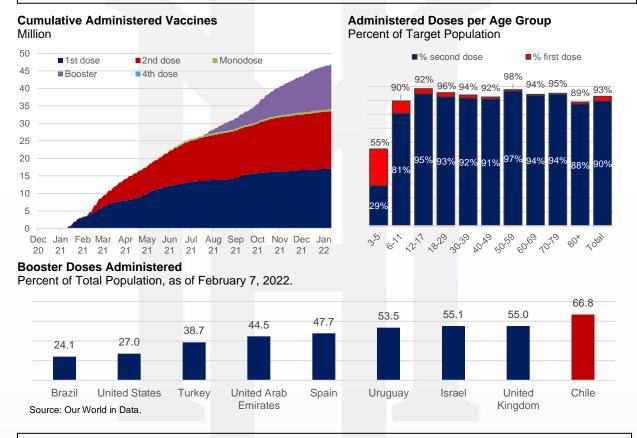


February 7th, 2022

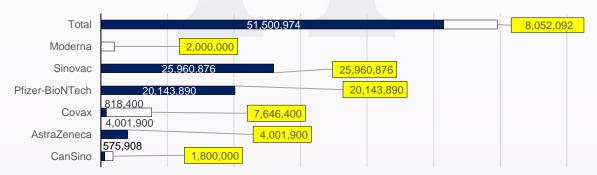
## An Update on COVID-19 in Chile

More than 46.9 million vaccines have been administered, with 89.6% of the target population completing the process (76.4% in the population under 18 years and 92.8% in the population over 18 years). Chile stands out for being the country with the largest share of population vaccinated with booster doses, reaching 67 per 100 inhabitants. In total, 12.6 million booster doses have been administered. Chile has begun the 4<sup>th</sup> dose vaccination process, starting with the immunocompromised population and healthcare workers.



Chile has received more than 51.5 million vaccines, mostly from SINOVAC and Pfizer-BioNTech.

### COVID-19 Vaccine Doses per Supplier: Received & Pending



10,000,000 20,000,000 30,000,000 40,000,000 50,000,000 60,000,000 70,000,000

www.hacienda.cl

5

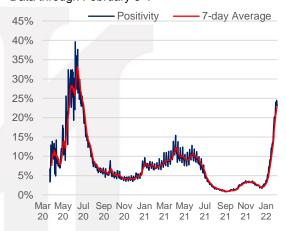
0

February 7th, 2022

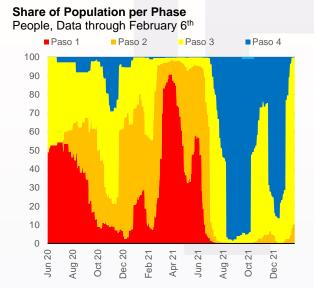
During last weeks cases have been increasing as well PCR test positivity rates. Although both indicators have increased strongly, ICU occupancy levels, deaths and hospital capacity remain at moderate levels.

# COVID-19 Cases in Chile People (thousands), Data through February 6<sup>th</sup>. 40 New cases 7-day Average 35 30 25 20 15

# PCR Test Positivity Rate Data through February 6<sup>th</sup>.

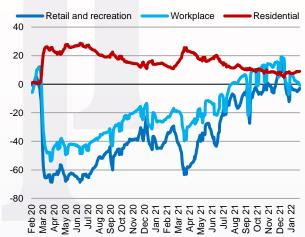


Currently, 89.9% of the national population is in Paso 3 (Step 3) and 10.0% of its population is in Paso 2 (Step 3).



### **Nationwide Mobility**

Percent deviation with respect to pre-Covid levels

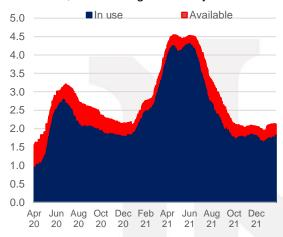


February 7<sup>th</sup>, 2022

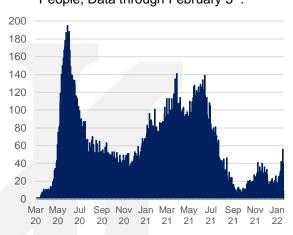
ICU patients have slightly increased, critical bed capacity has moderated.

### Critical beds

Thousands, Data through February 6<sup>th</sup>.



# **COVID-19 related Deaths**People, Data through February 3<sup>rd</sup>.



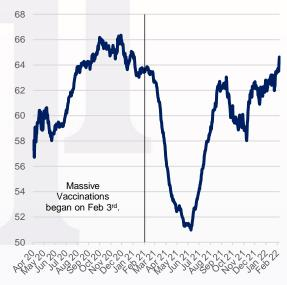
ICU patients have mantained during the last week in all age groups. The average age of ICU patients has stabilized.

# **ICU patients by Age Group in Chile** People, Data through February 6<sup>th</sup>.

1200 Massive Vaccinations 1000 began on Feb 3rd. 800 600 400 200 0 Mar May Jul Sep Nov Jan Mar May Jul Sep Nov Jan 20 21 21 21 21 21 20 20 20 50-59 60-69 <=39

Source: Ministry of Health

# Average Age of ICU patients in Chile Age, data through February 6<sup>th</sup>.



Source: Ministry of Science