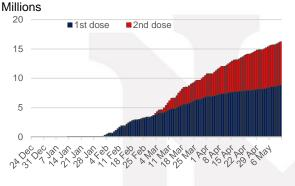


May 14th, 2021

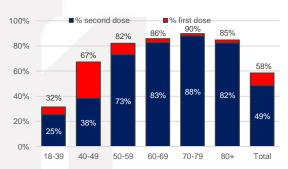
An Update on COVID-19 in Chile

More than 16 million vaccines have been administered; 49% of the target population has received the 2nd dose.

Cumulative Administered Vaccines



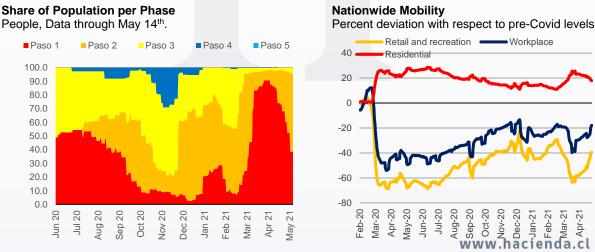
Administered Doses per Age Group Percent of Target Population



After peaking slightly above 9,000 cases per day in April-21, COVID-19 cases have declined for several weeks, averaging roughly 5,500 cases per day. Test positivity rate has edged slightly below 9%.

COVID-19 Cases in Chile PCR Test Positivity Rate People (thousands), Data through May 13th. Data through May 13th. - 7-day Average New Cases Positivity - 7-day Average 10 50% 8 40% 6 30% 4 20% Warranthan 2 10% 0 0% Mar-20 Apr-20 Aug-20 Aug-20 May-20 Jul-20 Apr-20 Jul-20 Sep-20 Oct-20 Nov-20 Dec-20 Jun-20 Oct-20 **Nov-20** Dec-20 Jan-21 Feb-21 Apr-21 Jay-21 War-20 -20 Jun-20 Jan-21 Feb-21 Mar-21 Sep-20 Mar-21 2 2 May-Apr-Jay-

Although mobility restrictions have eased in recent weeks, roughly 40% of the population is still under lockdown (Paso 1, area in red). Mobility has increased at the margin, yet remains well below March-21 levels.



Authorized for public distribution



Ministerio de Hacienda

May 14th, 2021

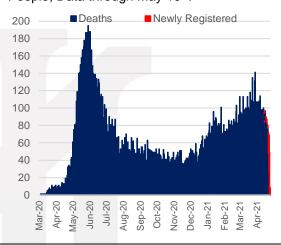
The health sector has been able to accommodate the rise in cases since March-21. While bed capacity remains strained, availability has increased at the margin.

Critical beds

Thousands, Data through May 13th.

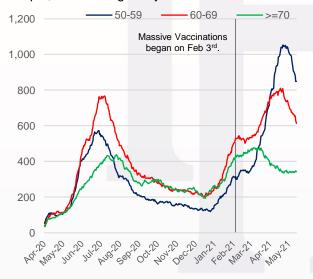


COVID-19 related Deaths People, Data through May 10th.



The average age of ICU patients has steadily declined.

ICU patients by Age Group in Chile People, Data through May 13th.



Source: Ministry of Health

Average Age of ICU patients in Chile Age, data through May 13th.

